


# Best Practices to secure your z/VSE system and data

using new security and crypto features

# Ingo Franzki





#### **Trademarks**

#### The following are trademarks of the International Business Machines Corporation in the United States, other countries, or both.

Not all common law marks used by IBM are listed on this page. Failure of a mark to appear does not mean that IBM does not use the mark nor does it mean that the product is not actively marketed or is not significant within its relevant market.

Those trademarks followed by ® are registered trademarks of IBM in the United States; all others are trademarks or common law marks of IBM in the United States.

#### For a complete list of IBM Trademarks, see www.ibm.com/legal/copytrade.shtml:

\*, AS/400®, e business(logo)®, DBE, ESCO, eServer, FICON, IBM®, IBM (logo)®, iSeries®, MVS, OS/390®, pSeries®, RS/6000®, S/30, VM/ESA®, VSE/ESA, WebSphere®, xSeries®, z/OS®, zSeries®, z/VM®, System i, System p, System p5, System x, System z, Syst

#### The following are trademarks or registered trademarks of other companies.

Adobe, the Adobe logo, PostScript, and the PostScript logo are either registered trademarks or trademarks of Adobe Systems Incorporated in the United States, and/or other countries. Cell Broadband Engine is a trademark of Sony Computer Entertainment, Inc. in the United States, other countries, or both and is used under license therefrom.

Java and all Java-based trademarks are trademarks of Sun Microsystems, Inc. in the United States, other countries, or both.

Microsoft, Windows, Windows NT, and the Windows logo are trademarks of Microsoft Corporation in the United States, other countries, or both.

Intel, Intel logo, Intel Inside, Intel Inside logo, Intel Centrino, Intel Centrino logo, Celeron, Intel Xeon, Intel SpeedStep, Itanium, and Pentium are trademarks or registered trademarks of Intel Corporation or its subsidiaries in the United States and other countries.

UNIX is a registered trademark of The Open Group in the United States and other countries.

Linux is a registered trademark of Linus Torvalds in the United States, other countries, or both.

ITIL is a registered trademark, and a registered community trademark of the Office of Government Commerce, and is registered in the U.S. Patent and Trademark Office.

IT Infrastructure Library is a registered trademark of the Central Computer and Telecommunications Agency, which is now part of the Office of Government Commerce.

#### Notes:

Performance is in Internal Throughput Rate (ITR) ratio based on measurements and projections using standard IBM benchmarks in a controlled environment. The actual throughput that any user will experience will vary depending upon considerations such as the amount of multiprogramming in the user's job stream, the I/O configuration, the storage configuration, and the workload processed. Therefore, no assurance can be given that an individual user will achieve throughput improvements equivalent to the performance ratios stated here.

IBM hardware products are manufactured from new parts, or new and serviceable used parts. Regardless, our warranty terms apply.

All customer examples cited or described in this presentation are presented as illustrations of the manner in which some customers have used IBM products and the results they may have achieved. Actual environmental costs and performance characteristics will vary depending on individual customer configurations and conditions.

This publication was produced in the United States. IBM may not offer the products, services or features discussed in this document in other countries, and the information may be subject to change without notice. Consult your local IBM business contact for information on the product or services available in your area.

All statements regarding IBM's future direction and intent are subject to change or withdrawal without notice, and represent goals and objectives only.

Information about non-IBM products is obtained from the manufacturers of those products or their published announcements. IBM has not tested those products and cannot confirm the performance, compatibility, or any other claims related to non-IBM products. Questions on the capabilities of non-IBM products should be addressed to the suppliers of those products.

Prices subject to change without notice. Contact your IBM representative or Business Partner for the most current pricing in your geography.



<sup>\*</sup> All other products may be trademarks or registered trademarks of their respective companies.



# Notice Regarding Specialty Engines (e.g., zIIPs, zAAPs and IFLs):

Any information contained in this document regarding Specialty Engines ("SEs") and SE eligible workloads provides only general descriptions of the types and portions of workloads that are eligible for execution on Specialty Engines (e.g., zIIPs, zAAPs, and IFLs). IBM authorizes customers to use IBM SE only to execute the processing of Eligible Workloads of specific Programs expressly authorized by IBM as specified in the "Authorized Use Table for IBM Machines" provided at

http://www.ibm.com/systems/support/machine\_warranties/machine\_code/aut.html ("AUT").

- No other workload processing is authorized for execution on an SE.
- IBM offers SEs at a lower price than General Processors/Central Processors because customers are authorized to use SEs only to process certain types and/or amounts of workloads as specified by IBM in the AUT.



# Security requirements

# Security requirements are increasing in today's world

- Data security
- Data integrity
- Keep long-term data audit-save

#### The number of attacks increase daily

- Industrial spying
- Security exploits, Denial-of-Service attacks
- Spam, Phishing, ...

#### Not paying attention to security requirements can be very expensive

- Your data is the heart of your company
- Loosing your customer data is a disaster
- You can loose customers

#### IT Security gets more and more important

You need to consider the whole IT Environment not only single systems





# Why secure VSE?

#### Prevent unauthorized access to VSE and data

- –Keep secret data secret
- Data modification by unauthorized users

# Prevent users from damaging the VSE system (maybe by accident)

- -Deletion of members or entries
- Submission of jobs

#### Prevent unauthorized remote access to VSE

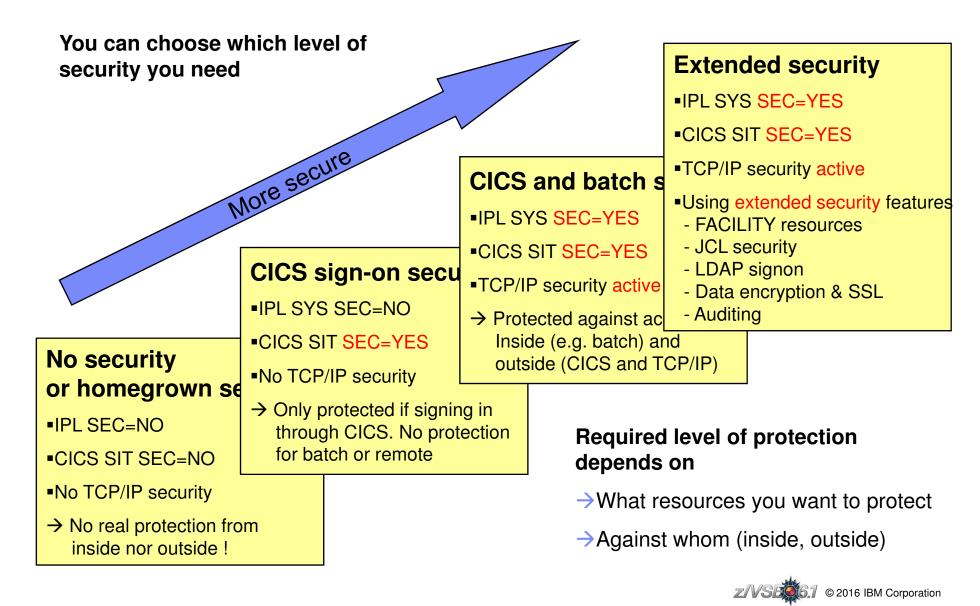
- -Today most computers are part of a network
- Theoretically every system in the network could connect to your VSE system
- -FTP allows to access production data
  - VSAM
  - POWER entries (listings)





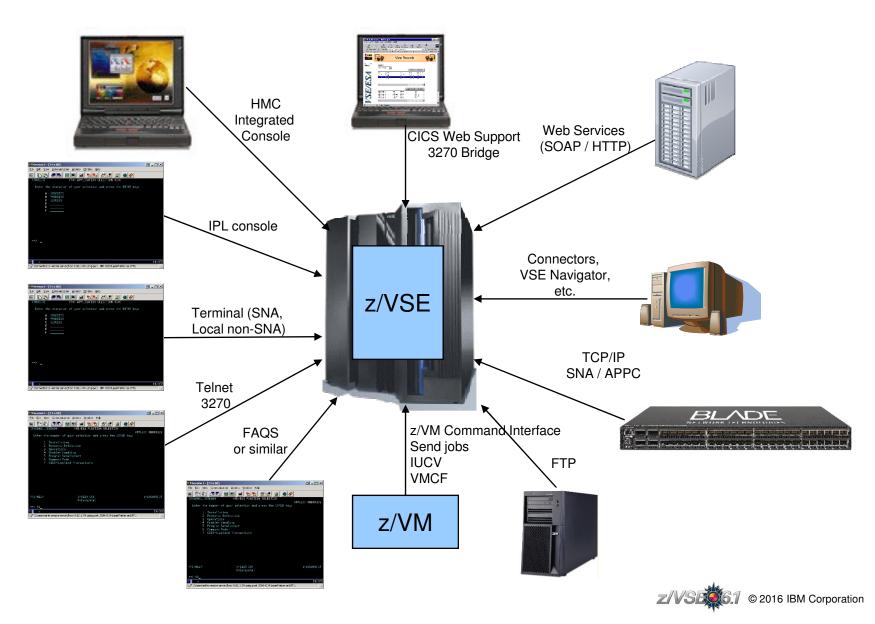


# Securing you system – Protection levels



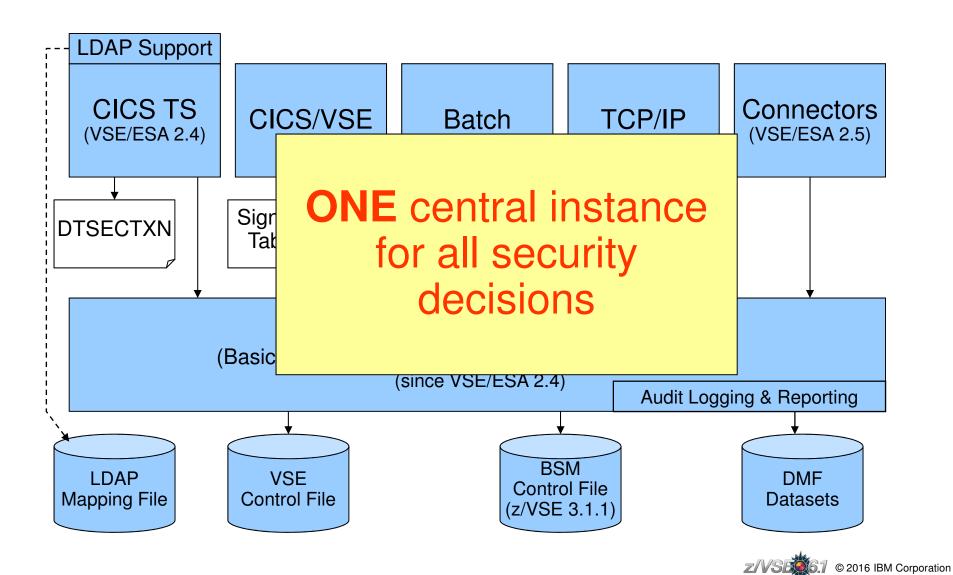


# Ways into your z/VSE system – Are you securing them all?





# z/VSE Security Components





# Audit-Logging and Reporting

- All access attempts to <u>protected</u> resources can be logged
  - Allowed access as well as disallowed access
- Possible attacks can be detected
  - E.g. multiple logon attempts with invalid password
  - Who did when access which resource
- Analysis can be done using a reporting tool
  - Summary report
  - Detailed report of all access attempts
- Since z/VSE 4.2:
  - Logging of important BSTADMIN commands
- Since z/VSE V4.3:
  - Audit-Logging of DTSECTAB resources
- To activate logging for a specific resource, you need to specify the AUDIT option (using BSTADMIN) on the resource profile:

AUDIT(audit-level, access-level)

#### audit-level:

**ALL:** All authorized accesses and detected unauthorized access attempts should be logged.

FAILURES: All detected unauthorized access attempts should be logged (the Default).

**SUCCESS:** All access attempts that were authorized should be logged.

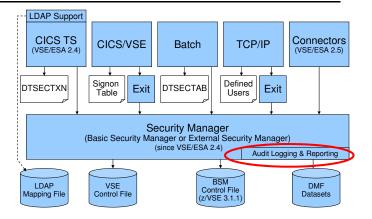
**NONE:** No logging should be done.

#### access-level:

**ALTER:** Logs ALTER access-level attempts only.

**READ:** Logs access attempts at any level. READ is the default value if the access-level is omitted.

UPDATE: Logs access attempts at the UPDATE and ALTER level.







# Audit-Logging and Reporting

05.081	09:35:32			BSM Report - Listing of Process Records
			E	ARREST MATERIAL CONTROL OF THE CONTR
			v	0
			e	u .
		*Job/User	n	a
Date	Time	Name	t	1
05.076	12:26:06	SYSA AUGUST WONG	1	8 Job=(CICSICCF) - User verification: Successful termination Auth=(None), Reason=(None)
05.076	12:26:12	HUGO MAYER	1	<pre>1 Job=(CICSICCF) - User verification: Invalid password Auth=(None),Reason=(User ve rification failure)</pre>
05.076	12:26:17	HUGO MA YER	1	<pre>0 Job=(CICSICCF) - User verification: Sucessful initiation / logon Auth=(None), Reason=(None)</pre>
05.076	12:26:17	HUGO MA YER	2	1 Job=(CICSICCF) - Resource access: Insufficient authority Auth=(Normal), Reason=(Audit options)
05.076	12:26:18	HUGO	1	Resource=CESN, Intent= 05.081 09:35:32 BSM Report - Listing of the second of the secon
2500-15		HUGO MAYER	59	Auth=(None),Reason=(No User/ Name Job/Logon
05.076	12:26:29	SYSA	1	0 Job=(PAUSEBG) - User *Job Success Violation Su
		AUGUST WONG		Auth=(None),Reason=(Nd SYSA AUGUST WONG 1 0 1

2 θ Job=(PAUSEBG ) - Resor

1 8 Job=(PAUSEBG ) - User

Auth=(Administrator), Resource=MYAPPL.MYPRIN

Auth=(None),Reason=(No



# Auditors can use reporting tools to generate

Summary reports

AUGUST WONG

AUGUST WONG

05.076 12:26:30

05.076 12:26:33 SYSA

Detailed reports of all access attempts

verifi ne)		of initiation /	logon					_	
	cess: Insufficie options)	ent authority		Marc 1898 (5.800)					
05.081	99:35:32	BSI	M Report	- Listing of					
		3.44		R e			tatist	1 C S	
User/	Name	Job/Logon		Consessed World			tents-		Tetal
*Job HUGO	HUGO MAYED	Success Viola		Success Viol		Alter	Update 0	Read	Total
SYSA	HUGO MAYER AUGUST WONG	1	1 Θ	9 1	1 0	9	9	1	1
05.081	99:35:32	BSI	M Report	: - Listing of					
	7507 <b>6</b> 5032			6 1// 1			tents-		C+0439
	rce Name FACILITY			Success Viol	ation	Alter	Update	Read	Total
	.MYPRINT			1	0	θ	0	1%	1
	TCICSTRN				0	0	0	1.	
CESN	TOTOSTIM			θ	1	θ	Θ	1	1
05.081 (	99:35:32	BS	M Report	t - General Sum	mary				
Process	records:			8					
		Joi	b / Logo	on Statistics					
	ob/Logon/Logoff			6					
	b/Logon successes			5					
Total Job/Logon violations				1					
Total Job/Logon attempts by undefined users				0					
Total Jo	b/Logon successful	terminations		2					
		Re	source S	statistics					
	esource accesses (a			2					
	source access succ			1					
Total re	source access viola	ations		1					



# z/VSE 5.2: Support for AUDITOR ID

- The Basic Security Manger (BSM) has been enhanced to optionally separate the auditor function from the administrator function
  - The BSM introduces a new user ID of type AUDITOR and allows you to assign the administration of the system-wide audit options to the AUDITOR only
  - The administrator keeps the responsibility to process logging information, but has no auditor rights any longer
  - The Interactive User Interface of z/VSE is extended to define the AUDITOR ID
- If batch security is active, the auditor user ID must be authorized to
  - execute the DMF dump services, for instance by SETDMF FLUSH / SWITCH and run finally DFHDFOU
  - to execute the BSM Report Writer (BSTRPWTR)
  - to access to the SMF/DMF data sets
  - to run BSTADMIN
  - to change the contents of BSTCNTL.





# z/VSE 5.2: Support for AUDITOR ID

The Auditor authorization is required for use of the BSTADMIN command variations of

Provides exclusive information with the output of the BSTADMIN command

#### STATUS | ST

```
AUDIT OPTIONS:
ADMINISTRATOR ACCESSES TO RESOURCES ARE LOGGED
```

CLASS	ACTIVE	CMDAUDIT
USER	YES	NO
GROUP	YES	NO
DATASET	YES	NO

Grants the use of the BSTADMIN commands:

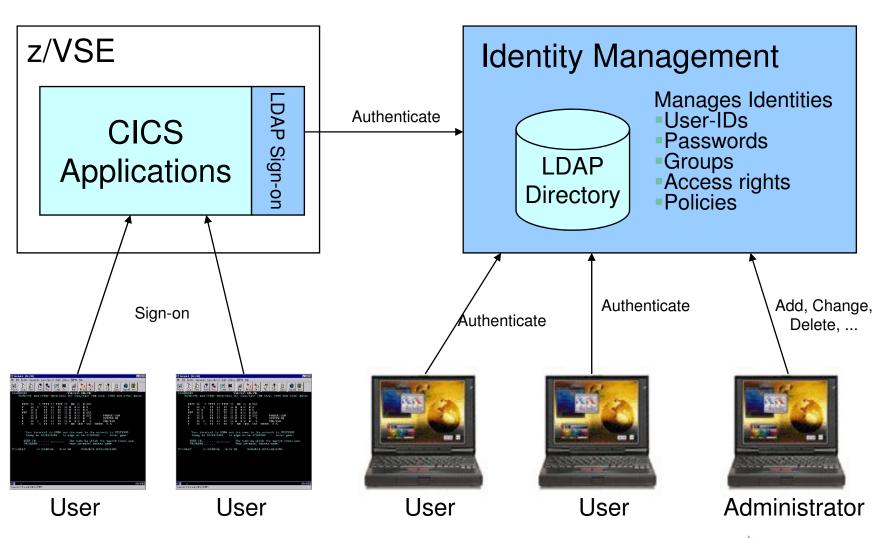
```
LIST |LI <class-name> <profile-name>|* [GEN|NOGEN]
LISTG|LG <group-name>|*
LISTU|LU <user-id>
```







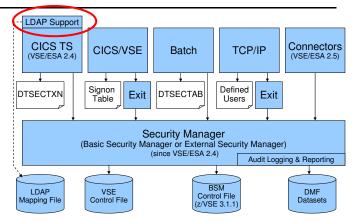
# LDAP Signon Support





# LDAP Signon Support

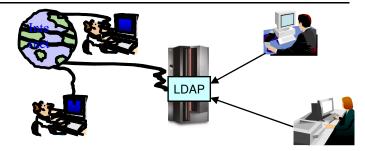
- Enables users to sign on z/VSE using a single, comprehensive, corporate-wide 'Identity Management' systems (i.e. IBM Tivoli Identity Manager, etc.)
- LDAP user-IDs and passwords can be up to 64 characters.
- Helps overcome VSE internal limits:
  - 4 character VSE/ICCF user-IDs
  - 4 and 8 character CICS user-IDs
  - up to 8 character Passwords
- LDAP sign on sits on top of existing z/VSE security manager (i.e. BSM, ESM, etc.)
- z/VSE LDAP client can work with common LDAP servers
  - IBM Tivoli Directory server
  - z/VM LDAP server (with optional RACF repository)
  - Microsoft Active Directory, OpenLDAP, Apache Directory server, Novell eDirectory, and many others.
- Potential benefits include improved protection, consistent access rules, ease of use for endusers





#### z/VSE 5.2: LDAP Tools





- z/VSE 4.2 added support for Sign-on using LDAP
  - LDAP API implements a C language application interface to LDAP based on RFC 1823
  - The LDAP API implementation can be found in PRD1.BASE and it is referred to as IESLDAPH.H in z/VSE 4.2 System as C language header file
- z/VSE V5.2 is now designed to give clients the flexibility to inspect and administrate the LDAP directory on the LDAP server from within the z/VSE system
- Batch tools are provided that support these LDAP functions on the LDAP directory:
  - LDAP search to perform a search using specified filters
  - LDAP add to add an entry
  - LDAP modify to modify an entry
  - LDAP delete to delete one or more entries



# Defining a new user-ID

- Define a new user-ID
  - Interactive Interface dialog Maintain User Profiles (211)
- Connect the new user-ID to groups
  - Interactive Interface dialog **Maintain Security Profiles** (282)
  - -Show **User List** (option 6) and add the user-ID to the group
  - Add the user-ID or groups to the access list of the desired resource profiles, if needed
  - You can also use BSTADMIN to do this in batch.
- Perform a BSM Security Rebuild to activate the changes
- If you are using LDAP Authentication, you also need to add the user-ID to the LDAP mapping file via IESLDUMA
- Since z/VSE V4.3 the User Maintenance Dialogs have been connected to each other, leading you from User Definitions, to Group Maintenance and LDAP mapping





# Maintaining user-IDs

If you make changes to a user-ID, don't forget to update the groups and resources as well:

# When deleting a user-ID

- -Remove it from the groups it is belonging to
- Remove it from the access lists of any resource profiles

# When updating a user-ID

- Adapt the groups it is belonging to, if required
- -Adapt the access lists of all resource profiles, if required
- Use the BSM Cross Reference Tool to find out where the user-ID is referenced (see separate foil)
- Perform a BSM Security Rebuild to activate the changes
- If you are using LDAP Authentication, you also need to update the user-ID in the LDAP mapping file via IESLDUMA





# Group maintenance

- Per default there are GROUP01 to GROUP64
  - -corresponding to the 64 CICS transaction security keys



- Interactive Interface dialog **Maintain Security Profiles** (282)
- -Use option 1 (Add) to add a new group



- -Show **User List** (option 6) and add the User-ID to the group
- Do NOT create groups that are named the same as user-IDs
  - -z/VSE 5.2: BSM rejects the definition of new groups that have the same name as existing user IDs
- You can also use BSTADMIN to do this in batch.
- Perform a BSM Security Rebuild to activate the changes





# Resource profiles

- There are 2 repositories for resource profiles:
  - DTSECTAB: It contains the entries for z/VSE files, libraries, sublibraries, and members



- BSM Control File: It keeps the profiles for all the new resource classes supported by BSM
- Access List specifies who (base on user-ID or group) has access (Read, Update, Alter) to the resource
- If the access list contains both, a user-ID and a group that contains the user-ID
  - -then the access rights specified with the User-ID is effective



# Migrating from older BSM versions

#### Since z/VSE 3.1.1, BSM uses the BSM Control File instead of DTSECTXN

 You may need to migrate transaction security definitions from DTSECTXN to BSM Control file



#### The steps you can follow partly depends on:

- -The VSE system level from which you installed z/VSE
- Whether you performed an FSU (Fast Service Upgrade) or an initial installation.
- -Whether you wish to retain the use of your previous security definitions.

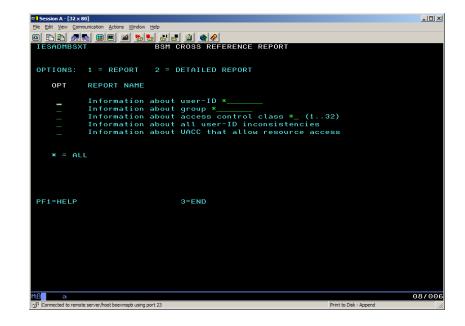
# Please see Administration Manual Chapter 22 (page 325) for details

 See the table that describes the steps you need to perform before and after migration of VSE



#### **BSM Cross Reference Tool**

- The z/VSE BSM Cross Reference Tool is intended to help administrators control the profile definitions in the BSM control file.
- Example:
  - When you delete a user-ID, you can use it to ensure that you have removed the user-ID from all access lists and groups.
- The following functions are provided:
  - List all groups and resource profiles which contain a specified user-ID.
  - List all resource profiles where a specified group is on the access list.
  - List all user-IDs found in the BSM control file but is not defined in the VSE control file.
  - List all resource profiles that allow any user-ID to access a resource (UACC not NONE).
- Runs as batch job, or via Interactive Interface Dialog (286) → (new since z/VSE V4.3)



http://www.ibm.com/systems/z/os/zvse/downloads/tools.html#bsmxref





# **CICS TS Security**

#### CICS sign on is performed using

- Native CICS TS sign on (CESN)
- VSE/Interactive Interface sign on (IEGM)
- Private sign on programs based on CICS SIGNON

#### Grant access to CICS resources

- Per individual user
- Per group

#### Resource security definitions under CICS TS

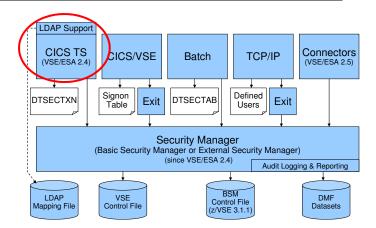
- Definition within single resource definition
  - Within CEDA DEFINE FILE: RESSEC (YES)
  - With BSTADMIN Resource Profiles for Resource Class FCICSFCT:

```
ADD FCICSFCT FILEA UACC(NONE)

ADD FCICSFCT FILEB UACC(NONE)

PERMIT FCICSFCT FILEA(GROUP1) ACCESS(UPDATE)

PERMIT FCICSFCT FILEB(GROUP1) ACCESS(READ)
```









#### CICSUSER considerations & critical transactions

#### Every transaction runs under the context of a user-id

- If no user is signed on, it runs under the default user
  - DFHSIT: DFLTUSER=CICSUSER



#### CICSUSER is predefined after base install:

- Type 3 (ICCF is not allowed)
- Is in GROUP01, GROUP60-GROUP64
  - GROUP01 and GROUP60 is required by Interactive Interface

#### Actions to perform after installation

- Do not allow this user to use critical transactions
- Adjust groups this user is belonging to
- You need to protect critical transactions to prevent system damage by users

Transaction	Description
USER	Display Activity Dialog, send Message to all users
CEMT	Master terminal
CEDA	Resource definition online
CEDB	Like CEDA, but no INSTALL possible
CEDC	Like CEDA, but read only
CECI	Command level interpreter
CEDF/CEDX	Execution diagnostic facility
CETR	Trace control
CESN/CESF	Sign on/sign off
DITT	Online Ditto
others?	





# **Batch Security**

- When you have batch security active (SYS SEC=YES), all your jobs need to specify a user-ID and password
  - Either using the // ID statement within the job
  - or in the \* \$\$ JOB card
- ID statement or \* \$\$ JOB specifies user id and password for a job

```
* $$ JOB JNM=MYJOB,...,SEC=(user,password)

or

// ID USER=user,PWD=password
```



© 2016 IBM Corporation

- User id and password are verified against
  - DTSECTAB
  - Security Manager (RACROUTE)
- Subsystems (LIBR, VSAM, ...) uses this user id to verify access rights against DTSECTAB
- When you submit jobs from the ICCF library
  - The submitted job automatically inherits the user-ID and password from the submitting user
  - No need to specify a // ID statement or user-ID in the \* \$\$ JOB card
- Inheritance only works if batch security is active at the time you do the submit
  - Jobs that have been submitted prior to activating batch security do not have any inherited security information, you may have to re-submit those jobs



# Protect JCL operands

- You can use BSM security to protect operands of specific JCL statements
  - For example, you can protect the PERM operand of the ASSGN and LIBDEF statements.
- IBM provides five resource profiles of class FACILITY that are used for JCL statement checking:
  - IBMVSE.JCL.ASSGN.PERM
  - IBMVSE.JCL.LIBDEF.**PERM**
  - IBMVSE.JCL.LIBDROP.**PERM**
  - IBMVSE.JCL.OPTION.PARSTD
  - IBMVSE.JCL.OPTION.**STDLABEL**
- To perform JCL statement checking:
  - JCL security must be enabled (SYS SEC=YES, JCL)
  - The minimum access right for Universal Access or user-IDs/groups must be READ



# Protect WebSphere MQ resources

- The Basic Security Manager supports the following resource classes that are used by WebSphere MQ for z/VSE Version 3 onwards:
  - MQADMIN Administrative type functions
  - MQCMDS Command security
  - MQCONN Connection security
  - MQQUEUE Queue resource security
  - MQNLIST Namelist resource security
- All resources (BSM profile names) used by WebSphere MQ are prefixed with the name of the subsystem that they are to be used by.
  - For example, if queue manager with SSID MQV1 has a queue called QUEUE\_FOR\_LOST\_CARD\_LIST, the appropriate profile would be defined to the ESM or BSM in class MQQUEUE as:
    - MQV1.QUEUE\_FOR\_LOST\_CARD\_LIST
- For details, please see manual "WebSphere MQ for z/VSE System Management Guide" GC34-6981-02 (revision 02)



# z/VSE 5.2: IDCAMS Command security

- IDCAMS tool provides a number of cluster management and catalog maintenance commands which can be destructive to data
  - To prevent data destruction, system administrators can restrict the usage of IDCAMS commands
- The administrator can control access to IDCAMS commands by using the 'IDCAMS.GENERAL' BSM resource profile of the resource class FACILITY
  - IDCAMS commands access control is designed for batch processing only
  - If batch security is not active (SYS SEC=NO) or IDCAMS function is executed in ICCF pseudo partition, then no security checks are performed
- The JCL sample below shows how to use BSTADMIN utility for defining the IDCAMS.GENERAL resource profile in BSM

```
// EXEC BSTADMIN
  ADD FACILITY IDCAMS.GENERAL UAC(READ)
  PERMIT FACILITY IDCAMS.GENERAL ID(USR1) ACCESS(UPD)
  PERMIT FACILITY IDCAMS.GENERAL ID(USR2) ACCESS(ALT)
  PERFORM DATASPACE REFRESH
  LIST FACILITY IDCAMS.GENERAL
/*
```

```
ESADMBSLE
                             MAINTAIN SECURITY PROFILES
BSM RESOURCE CLASS: FACILITY
                                 (START is Case Sensitive)
                                                               STATUS: ACTIVE
           DFHRCF.RSL24
                                                             6 = ACCESS LIST
OPTIONS:
                            2 = CHANGE
                                            5 = DELETE
   OPT
         PROFILE NAME
                                             DESCRIPTION
                                                                UNIVERSAL AUDI
                                                                   ACCESS VALUE
          DFHRCF.RSL24
          IBMVSE.JCL.ASSGN.PERM
          IBMVSE.JCL.LIBDEF.PERM
          IBMVSE.JCL.LIBDROP.PERM
          IBMVSE.JCL.OPTION.PARSTD
          IBMVSE.JCL.OPTION.STDLABEL
         *IDCAMS.GENERAL
```



# z/VSE 5.2: IDCAMS Command security

# Users having Read authorization level are permitted to perform the following set of IDCAMS commands:

- LISTCAT lists entries contained in a catalog
- PRINT lists a part or the whole VSAM file
- BACKUP produces a backup copy of one or more VSAM objects

#### Users having Update authorization level are permitted to perform commands:

- DEFINE CLUSTER|AIX|PATH|NONVSAM defines cluster, alternate index or path
- DELETE CLUSTER|AIX|PATH|NONVSAM deletes cluster, alternate index or path
- EXPORT/IMPORT exports/imports cluster or alternate index
- REPRO copies data from one dataset to another
- RESTORE defines cluster (if required) and fills it with the data from the backup medium
- BLDINDEX builds one or more alternate indexes
- VERIFY verifies and corrects (if required) end-of-file information

#### Users having Alter authorization level are permitted to perform commands:

- DEFINE MASTERCATALOG|USERCATALOG|SPACE defines master catalog, user catalog, or space
- DELETE MASTERCATALOG|USERCATALOG|SPACE deletes master catalog, user catalog, or space
- IMPORT DISCONNECT disconnects user catalog from master catalog
- EXPORT CONNECT connects user catalog to master catalog
- ALTER changes attributes of catalog entries

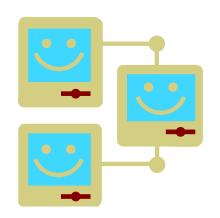




# TCP/IP Security

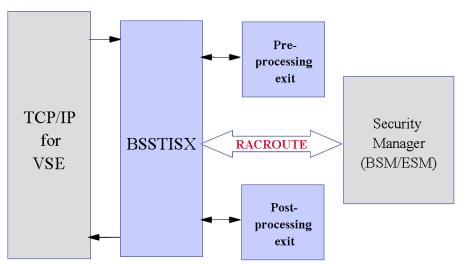
# ■ In general TCP/IP uses its own user id definitions

- Readable in initialization member (IPINITxx.L)
  - DEFINE USER, ID=user, PASSWORD=pwd
- Duplicate user definitions



# Security Exit available from IBM to check the user ids and resource access via Security Manager

- Issues RACROUTE calls for
  - User identification and verification
  - Resource access control
  - VSE files, libraries, members
  - POWER entries
  - SITE commands





# Cryptography and data encryption

# Main areas of cryptography:

- Encryption of data transmitted over network connections
  - -SSL, HTTPS
  - -SecureFTP



- Encryption of backups or archives
- Exchange of encrypted and/or signed data with customers or business partners
- -TS1120/30/40 Encrypting Tape Drive
- Encryption Facility for z/VSE







# Key & Certificate Management

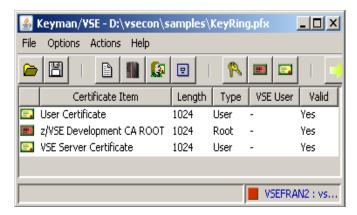
# **Cryptography uses Keys and Certificates**

# Key Management is not trivial

- Key must often be kept secure for a very long time
- You must be able to associate the encrypted data with the corresponding key(s)
- Encrypted data and the corresponding key(s) must be strictly separated

# Keyman/VSE

- Creation of RSA keys and digital certificates
- Upload of keys and certificates to VSE
- Creation of PKCS#12 keyring files (use with Java-based connector or import into a Web browser)
- Download from VSE Homepage http://www.ibm.com/systems/z/os/zvse/downloads/#vkeyman





#### Certificates

- A certificate contains the following items
  - The subject (name of the person)
  - The subject's public key
  - Period of validity
  - The issuer
  - Issuers signature
- The issuer "signs" the certificate by encrypting a hash of the certificate content with his private key
- Everyone can check the sign by decrypting it with the issuers public key
- For production purposes, certificates are usually issued by a well known and trusted Certificate Authorities (CA)
  - For example Thawte, VeriSign, etc.
  - Usually this cost money
- For in-house use (Intranet), you can have your own Company-wide Certificate Authority
  - Certificates are trusted inside your company, but not outside
- For test purposes you can use self-signed Certificates (you are your own Certificate Authority)
  - Nobody trusts these Certificates (except you)





# Secure Socket Layer – Encrypted data transfer over a network

- SSL provides a communication channel with message integrity, authentication, and confidentiality
- SSL is a widely used protocol
  - Secure HTTP (HTTPS) is used very often in the Internet
- SSL uses a TCP connection to transfer encrypted messages
  - Uses asymmetric cryptography for session initiating
  - Uses symmetric cryptography for data encryption
- As the name implies, SSL is a layer on top of TCP
- Cipher suites defines the algorithms used:
  - For key exchange
  - For encryption
  - For hash algorithm

SSL_RSA_WITH	I_DES_CBC	C_SHA
<b>A</b>	<b>^</b>	
Key exchange	Encryption	Hash algorithm

HTTP	App	
TCP		
IP		

HTTP	App		
SSL			
TCP			
IP			



#### SecureFTP

 The FTP protocol provides a easy and straight forward protocol for transferring files between systems on different platforms

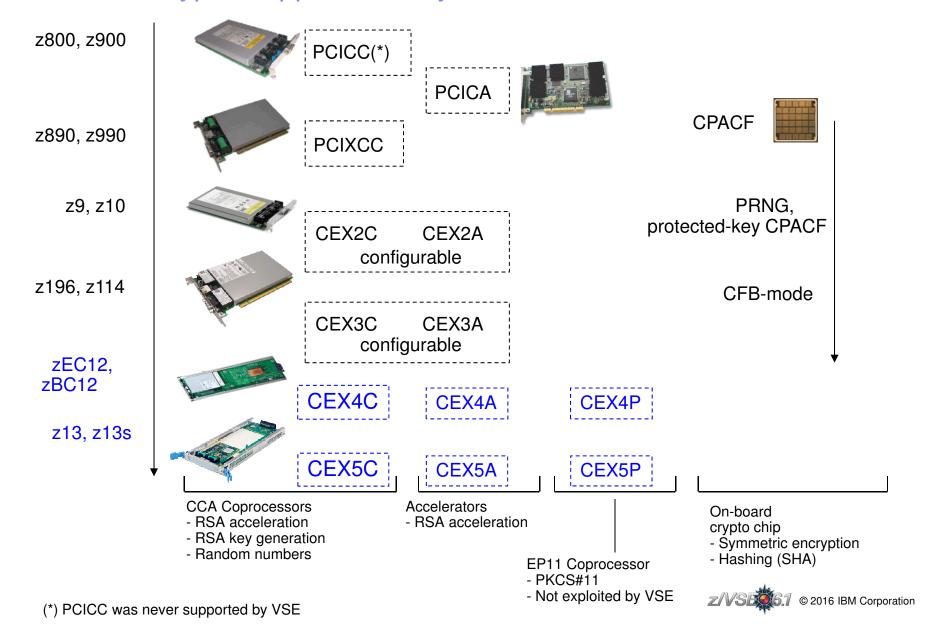
- Many installations rely on it to efficiently transmit critical files that can contain vital information such as customer names, credit card account numbers, social security numbers, corporate secrets and other sensitive information
- FTP protocol transmits data without any authentication, privacy or integrity
- SecureFTP provides user authentication, privacy and integrity by using RSA digitally signed certificates, DES encryption and SHA-1 secure hash functions
  - SecureFTP is integrated into TCP/IP for VSE with z/VSE V4.1 or later (at no additional charge) or offered as separately priced product by CSI
- How to setup Secure FTP with VSE:

ftp://ftp.software.ibm.com/eserver/zseries/zos/vse/pdf3/How to setup SecureFTP with VSE.pdf





# Hardware Crypto Support on z Systems





# Crypto Express5S

- Exclusive to IBM z13 and z13s.
- One-port card, i.e. one AP (adjunct processor) per physical card
  - 2 cards min, 16 cards max per machine
- Seneca I/O cage (the 'S' in the name)
- Can be configured in one of three ways:
  - CEX5A: Accelerator
  - CEX5C: IBM Common Cryptographic Architecture (CCA) coprocessor
  - CEX5P: IBM Enterprise Public Key Cryptography Standards (PKCS) #11 (EP11) coprocessor
- Form factor comparison CEX3 / CEX4S/CEX5S:

CEX3 2-port







# z/VSE Hardware Configuration

### z/VSE hardware configuration not necessary for crypto hardware

- No IOCDS definition in VSE
- No device type
- No ADD statement
- You may have to define the devices in the HMC (LPAR) or z/VM directory

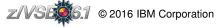
### Use of crypto hardware is transparent to end users and TCP/IP applications

But use of crypto hardware can be disabled via TCP/IP SOCKOPT phase

#### How to setup cryptographic hardware for VSE:

http://www.ibm.com/systems/z/os/zvse/documentation/security.html#howto

```
FB 0095 1J023I FOUND A CRYPTO EXPRESS2 CARD AT DEVICE INDEX 0
FB 0095 1J023I FOUND A CRYPTO EXPRESS2 CARD AT DEVICE INDEX 1
FB 0095 1J014I FOUND A PCICA CARD AT DEVICE INDEX 6
FB 0095 1J014I FOUND A PCICA CARD AT DEVICE INDEX 7
FB 0095 1J005I HARDWARE CRYPTO ENVIRONMENT INITIALIZED SUCCESSFULLY.
FB 0095 1J006I USING CRYPTO DOMAIN 0
FB 0095 1J022I CPU CRYPTOGRAPHIC ASSIST FEATURE AVAILABLE.
```





# Crypto Express and AP queue interrupt support

- Support for AP-interrupts is a new function of IBM System z10, IBM zEnterprise (z114, z196, zEC12, zBC12, z13, and z13s)
- A hardware interrupt is issued when a response is ready for de-queuing from a card.
  - Removes the need for the formerly used polling mechanism
  - User can switch between polling and interrupts (default: polling)
  - Using interrupts increase throughput for certain workloads without increasing CPU load
- Not available under z/VM!
- Supported cards are:
  - Crypto Express2 and
  - Crypto Express3
  - Crypto Express4S
  - Crypto Express5S



- The VSE crypto device driver provides new commands:
  - APEAI, enable AP interrupts for all APs
  - APDAI, disable AP interrupts for all APs



## z/VSE V5.1 – New Crypto Features

#### Displaying Hardware Crypto Status Information

- General crypto configuration
  - MSG FB,DATA=STATUS=CR
- –CPACF status:
  - MSG FB,DATA=STATUS=CPACF
- Adjunct processor (crypto card) status
  - MSG FB,DATA=APSTAT AP=n



#### RSA 4096-Bit Key lengths

- In addition to 2048-bit RSA keys, z/VSE 5.1 now supports 4096-bit RSA keys
- Exploited by:
  - TCP/IP for VSE/ESA (SSL) and the e-business Connectors for improved SSL security.
  - Encryption Facility for z/VSE OpenPGP for public-key encryption





# OpenSSL Support

#### What is OpenSSL?

- OpenSSL is an Open Source project providing an SSL implementation and key management utilities
- Available for most Unix-style operating systems, MAC, Windows, and IBM System i (OS/400)
- For details on OpenSSL refer to <a href="http://www.openssl.org/">http://www.openssl.org/</a>

#### Why OpenSSL on z/VSE?

- The TCP/IP stack from Connectivity Systems, Inc. has an own SSL implementation
- What about the other two stacks:
  - IPv6/VSE from Barnard Systems, Inc.
  - Linux Fast Path (LFP) provided by IBM
- All stacks could use one single SSL implementation: OpenSSL
- OpenSSL is widely used in the industry
- Latest RFC's implemented
- One central place for access to crypto hardware, software updates, migration to higher versions







# **OpenSSL Support**

#### What is available on z/VSE?

- OpenSSL 1.0.1e runtime library (with PTF UD53983)
- New component: z/VSE cryptographic services, 5686-CF9-17-51S
- Available on z/VSE 5.1 plus PTFs
- Software implementations for <u>all</u> algorithms with <u>all</u> key lengths
- Hardware Crypto Support (Crypto Express cards and CPACF)
- Programming APIs:
  - OS390 / z/OS compatible SSL API (gsk initialize(), gsk secure soc init(), etc.)
  - Subset of the OpenSSL API (LE/C)

#### OpenSSL Exploitation

- IPv6/VSE product exploits OpenSSL
  - SSL Proxy Server (BSTTPRXY)

Proxies a clear text connection into an SSL/TLS connection and vice versa

Automatic TLS Facility (BSTTATLS)

Automatically converts any application into SSL/TLS application





# OpenSSL APARs and PTFs

#### http://www-03.ibm.com/systems/z/os/zvse/support/preventive.html#security

APAR Date	PTF	Contents	
DY47613 2015/07/15	UD54123- 52S	z/VSE V5.2: Security fixes for OpenSSL (CVE-2015-1793)	
DY47613 2015/07/15	UD54122- 51S	z/VSE V5.1: Security fixes for OpenSSL (CVE-2015-1793)	
<u>DY47610</u> 2015/05/29	UD54118- 52S	z/VSE V5.2: Security fixes for OpenSSL: The minimum Diffie-Hellman (DH) parameter length is changed to 1024 bits	
<u>DY47610</u> 2015/05/29	UD54117- 51S	z/VSE V5.1: Security fixes for OpenSSL: The minimum Diffie-Hellman (DH) parameter length is changed to 1024 bits	
<u>DY47602</u> 2015/04/09	UD54106- 52S	z/VSE V5.2: Security fixes for OpenSSL (CVE-2015-0286)	
<u>DY47602</u> 2015/04/09	UD54105- 51S	z/VSE V5.1: Security fixes for OpenSSL (CVE-2015-0286)	
<u>DY47591</u> 2015/02/16	UD54091- 52S	z/VSE V5.2: Security fixes for OpenSSL (CVE-2014-3572, CVE-2014-8275, CVE-2015-0204)	
<u>DY47591</u> 2015/02/16	UD54090- 51S	z/VSE V5.1: Security fixes for OpenSSL (CVE-2014-3572, CVE-2014-8275, CVE-2015-0204)	
<u>DY47581</u> 2014/10/22	UD54072- 52S	z/VSE V5.2: Security fixes for OpenSSL (CVE-2014-3567)	
<u>DY47581</u> 2014/10/22	UD54071- 51S	z/VSE V5.1: Security fixes for OpenSSL (CVE-2014-3567)	
<u>DY47561</u> 2014/08/29	UD54054- 52S	z/VSE V5.2: Security fixes for OpenSSL (CVE-2014-3509, CVE-2014-3511)	
DY47561 2014/08/29	UD54053- 51S	z/VSE V5.1: Security fixes for OpenSSL (CVE-2014-3509, CVE-2014-3511)	
<u>DY47545</u> 2014/06/12	UD54037- 52S	z/VSE V5.2: Security fixes for OpenSSL (CVE-2014-0224)	
<u>DY47545</u> 2014/06/12	UD54036- 51S	z/VSE V5.1: Security fixes for OpenSSL (CVE-2014-0224)	





## LE Multiplexer

- The LE Multiplexer is used to specify the stack dependent phase implementing the TCP/IP socket API
- Skeleton EDCTCPMC in ICCF library 62 can be used as a template:

```
EDCTCPMC CSECT

EDCTCPMC AMODE ANY

EDCTCPMC RMODE ANY

*

EDCTCPME SYSID='00', PHASE='$EDCTCPV' <-- CSI

EDCTCPME SYSID='01', PHASE='IJBLFPLE' <-- LFP

EDCTCPME SYSID='02', PHASE='BSTTTCP6' <-- BSI

*

END
```

- z/VSE 5.2: New parameter SSLPHASE allows to specify the phase implementing the SSL API
  - Now every combination of stack and SSL implementation (OpenSSL or CSI)
     can be used. (Default is phase name specified for PHASE)
  - Example: CSI stack with OpenSSL

```
EDCTCPME SYSID='00', PHASE='$EDCTCPV', SSLPHASE='IJBSSLLE'
```

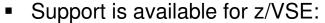
Note: Only applicable for LE/C applications





# IBM Tape Encryption – TS1120, TS1130, TS1140

- The IBM System Storage TS1120/TS1130/TS1140 Tape Drive has been enhanced to provide drive based data encryption
- A key management component supports the generation and communication of encryption keys for the tape drives across the enterprise.



– z/VSE V4.2 and later: GA

– z/VSE V4.1: <u>DY46682</u> (UD53141 and UD53142)

- z/VM: <u>VM64062</u> (UM32012)

DITTO: PK44172 - With this APAR, DITTO/ESA for VSE

supports tape encryption interactively and via

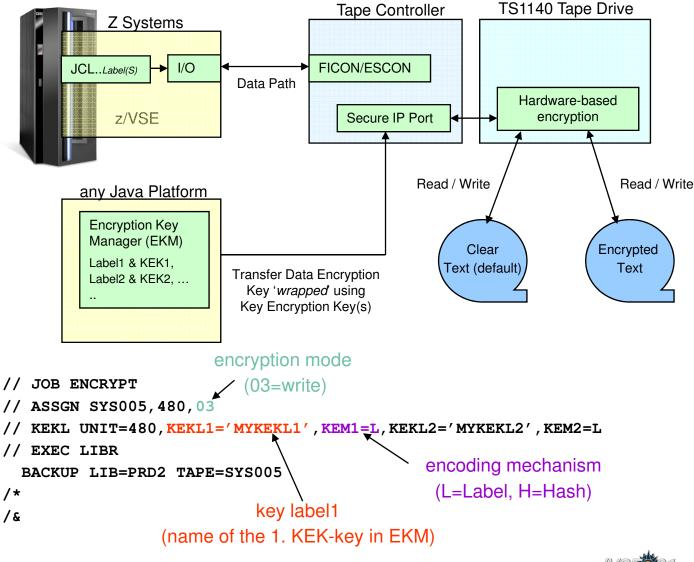
standard VSE JCL in BATCH mode

- Considerations when encrypting tapes:
  - A tape can either contain encrypted data or unencrypted data
  - If you encrypt the first file on the tape, all subsequent files will also be encrypted using the same key
    - Important for multi file tapes
  - If you send an encrypted tape to a business partner, the other side will also require a TS1120 or TS1130 to be able to read the tape





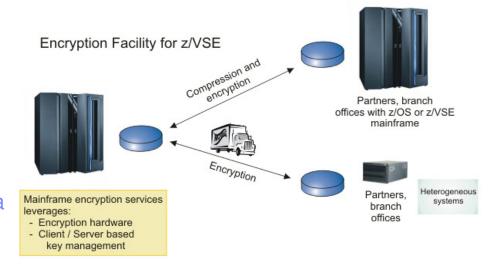
## IBM Tape Encryption – TS1120 & TS1130 & TS1140





# Encryption Facility for z/VSE

- Secure business and customer data
- Address regulatory requirements
- Protect data from loss and inadvertent or deliberate compromise
- Enable sharing of sensitive information across platforms with partners, vendors, and customers
- Enable decrypting and encrypting of data to be exchanged between z/VSE and non-z/VSE platforms



- The Encryption Facility for z/VSE is packaged as an optional, priced feature of VSE Central Functions V8.1 (5686-CF8-40).
- The Encryption Facility for z/VSE V1.1 uses z Systems data format
- The Encryption Facility for z/VSE V1.2 uses the standard OpenPGP data format
  - PGP stands for "Pretty Good Privacy", invented by Phil Zimmermann in 1991
  - Open Standard, described in RFCs 2440 and 4880
  - Compatible with Encryption Facility for z/OS V1.2 and many other OpenPGP implementations



# Encryption Facility for z/VSE

## Differences between Encryption Facility V1.1 and V1.2 OpenPGP:

	EF for z/VSE V1.1	EF for z/VSE V1.2 OpenPGP
Encrypted data format	Z Systems format	OpenPGP format
Compatibility with	EF for z/OS V.1.1, EF for z/OS Java client	Any OpenPGP implementations, like GnuPG, EF for z/OS V1.2 OpenPGP
Symmetric Algorithms	TDES and AES-128	DES, TDES, AES-128, 192, 256
Hash algorithms	SHA1	MD5, SHA1, 224, 256, 384, 512
Compression	z Systems provided compression (hardware accelerated)	ZIP, ZLIB based compression (software)
RSA key lengths	512, 1024, 2048	1024, 2048, 4096 (z/VSE V5.1)
Data integrity	None	MDC
Public key format	x.509 certificates	PGP certificates
Signatures	None	RSA signatures





# Encryption Facility for z/VSE - Customer value

- No special tape hardware requirements (e.g. TS1120)
  - But exploits IBM crypto hardware (crypto cards and CPACF)
- Host-based utility, no additional client/server workstations



- Easy to use
  - -No special setup necessary for password-based encryption
- Supports all VSE data formats: single files and complete tape backups (LIBR, IDCAMS, POWER, etc.)
- Supports even proprietary vendor backup formats
- Encrypted datasets and tapes can easily be exchanged between business partners even on non z platforms
  - Password-based
  - -Public-key based





# Other ways to encrypt your backups or tapes

#### **Encrypt your backup data using VTAPE**

- Create a backup on a remote virtual tape
- Store the tape image on an encrypted medium
  - Encrypted file system or directory (e.g. EcryptFS on Linux)
  - Use encryption tools (e.g. TrueCrypt)
  - Use Tivoli Storage Manager to store the backup data



#### **Encrypt data in applications**

- Use CryptoVSE API to encrypt the data
  - Uses Hardware Crypto Support if available



# Technical articles on VSE homepage

#### http://www.ibm.com/systems/z/os/zvse/documentation/security.html#howto

#### How to setup hardware crypto and SSL with z/VSE

- How to setup SSL with the VSE Script Connector (PDF, 900KB) Updated: January 2010 Joerg Schmidbauer, IBM
- How to setup WebSphere MQ for z/VSE V3.0 and WebSphere MQ for Windows V7.0 with secured connections using SSL (PDF, 3.0MB) Updated: March 2009 Joerg Schmidbauer, IBM
- How to use Encryption Facility for z/VSE (PDF, 38oKB) Updated: November 2010 Joerg Schmidbauer, IBM
- How to setup SSL with CICS Web Support (PDF, 1.7MB) Updated: November 2010 Joerg Schmidbauer, IBM
- How to setup Secure Telnet with VSE (PDF, 1.7MB) Updated: January 2010 Joerg Schmidbauer, IBM
- How to setup Secure FTP with VSE (PDF, 1.2MB) Updated: August 2009 Joerg Schmidbauer, IBM
- How to setup SSL with VSE (PDF, 1.2MB) Updated: November 2010 Joerg Schmidbauer, IBM
- How to setup and use Keyman/VSE (PDF, 65oKB) New: November 2010 Joerg Schmidbauer, IBM
- How to setup cryptographic hardware for VSE (PDF, 1.4MB) Updated: December 2008 Joerg Schmidbauer, IBM



#### **Related Documentation**

- RedBook: Security on IBM z/VSE SG24-7691
  - http://www.redbooks.ibm.com/redpieces/abstracts/sg247691.html
- IBM z Systems cryptography for highly secure transactions
  - http://www.ibm.com/systems/z/solutions/enterprise-security.html
- VSE Security Homepage
  - http://www.ibm.com/systems/z/os/zvse/documentation/security.html
- IBM Manuals
  - z/VSE Planning
  - z/VSE Administration
  - OS/390 Security Server External Security Interface (RACROUTE) Macro Reference (GC28-1922)
  - OS/390 Security Server (RACF) Data Areas (SY27-2640)
  - z/VSE e-business Connectors, User's Guide
  - CICS Enhancements Guide, GC34-5763





#### Questions?



# THANK YOU